Technical Informat

JPS-9010 Photoelectron Analyzer - A Versatile Surface Analyzer

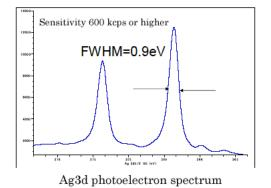
JPS-9010 Series - Features

技術情報

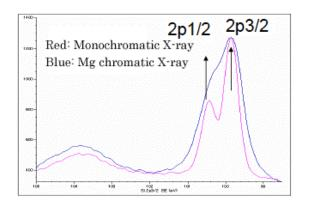
The JPS-9010 series offers a variety of accessories to meet a wide range of applications including high resolution measurement, angle resolved XPS analysis, and depth profiling.

- High accuracy energy analyzer
- X-ray source to minimize damage to samples
- Compact X-ray monochromator: Neutralizing gun incorporated
- Ultra high clean vacuum system; easy baking
- Versatile auto analysis to support routine analysis
- Large stage to accommodate a 3.5" hard disk
- Easy to use software: Windows[®]XP compatible
- High speed peak separation software
- High speed ion gun: Rapid depth profiling at low acceleration voltage and high current





Monochromatic X-rays are ideal for high resolution analysis. The figure on the left



compares the Si2P spectra acquired with monochromatic and Mg chromatic X-rays.

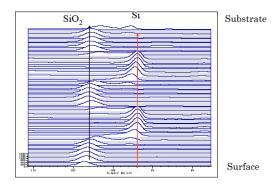
High speed ion gun for rapid depth profiling No adjustment needed for ion gun

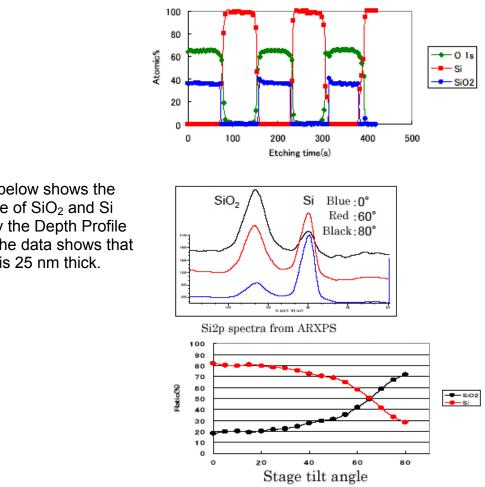


The high speed ion gun is specifically designed for XPS to etch samples at a low accelerating voltage from 150 V to 1500 V, minimizing the damage on the surface and interface. The etching rate is 3 to 120 nm/min (SiO₂ conversion).

High speed ion gun for XPS mounted to top of pre-evacuation chamber

The figure on the right shows the Si2p spectrum acquired in depth profiling at 500 V of the Si substrate on which SiO_2 and Si layers alternately developed (5 layers in total). The spectrum clearly detected SiO_2 and Si.





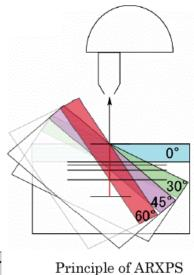
The figure below shows the depth profile of SiO₂ and Si obtained by the Depth Profile program. The data shows that each layer is 25 nm thick.

Easy angle resolved XPS (ARXPS)

Angle resolved XPS is a technique to analyze a sample while changing its tilt angle.

The detection depth of photoelectrons (d) is expressed as:d $= \sim 3\lambda \cos\theta$ (λ : mean free path; θ : sample tilt angle) As the sample tilt angle increases, d will be shallower, enabling depth profiling on the surface.

ARXPS is a non destructive depth profiling technique.



rved.

Соруг